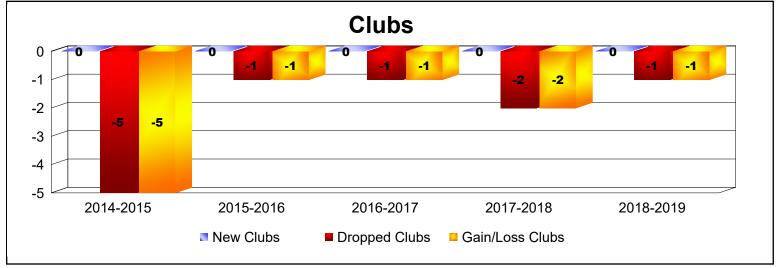
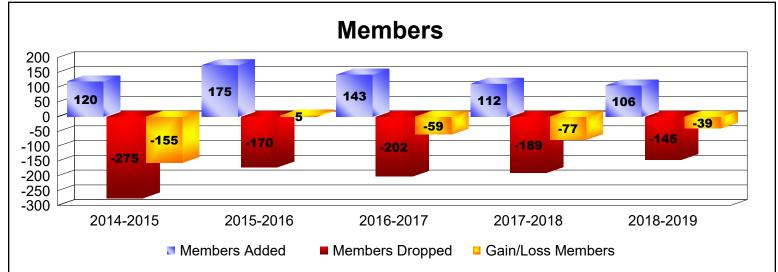
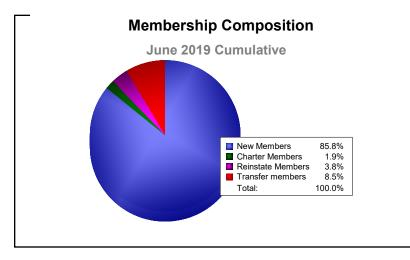
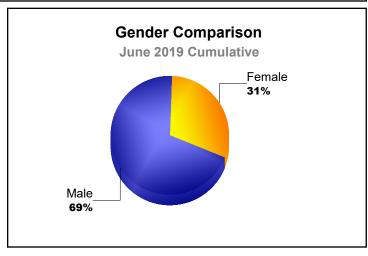
District 18 N As of June 2019 Cumulative

Year	New Clubs	Dropped Clubs	Gain/ Loss Clubs	New Members	Charter Members	Reinstate Members	Transfer Members	Total Member Added	Total Members Dropped	Gain/ Loss Members
2014-2015	0	-5	-5	114	1	3	2	120	-275	-155
2015-2016	0	-1	-1	154	3	11	7	175	-170	5
2016-2017	0	-1	-1	126	2	9	6	143	-202	-59
2017-2018	0	-2	-2	93	1	15	3	112	-189	-77
2018-2019	0	-1	-1	91	2	4	9	106	-145	-39
Average	0	-2	-2	116	2	8	5	131	-196	-65









MBR0065 Page 1 of 1 10/23/2019 1:29:20PM